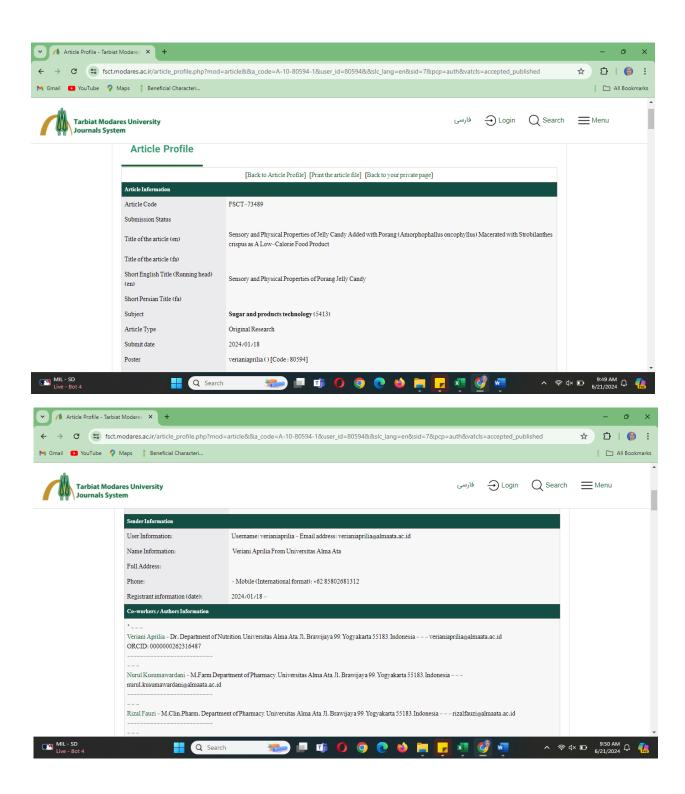
Judul Artikel	: Sensory and Physical Properties of Jelly Candy Added with Porang Amorphophallus oncophyllus)
	Macerated with Strobilanthes crispus as A Low-Calorie Food Product
Nama Jurnal	: Journal of Food Science and Technology (Iran)
ISSN	: 2008-8787
Tahun Terbit	: 2024
Penerbit	: Tarbiat Modares University Press
No. Halaman	: 151 s.d. 160
Url Cek Plagiasi	:
	http://reposister.almaata.ac.id/id/eprint/2709/1/turnitin4%25Hasil%20full_clean_revised_apri_jfst_reviewer%_
	<u>20file.pdf%20%281%29.pdf</u>
Url Index	: https://www.scopus.com/sourceid/21101048989
Url Jurnal	: <u>https://fsct.modares.ac.ir/article-7-73489-en.pdf</u>

REKAPITULASI KORESPONDENSI JURNAL

No	Kegiatan	Tanggal		
1	Proofread Dokumen	1 Januari 2024		
2	Submit	18 Januari 2024		
3	Reviu	19 Januari s.d. 26 Februari 2024		
4	Submit revisi	6 April 2024		
5	Penerimaan	27 April 2024		

← → ♂ ♣ fsct.modares.ac.ir/cp_profi	le.php?slc_lang=en&sid=7&a_code=&a_ordnum=&user_id=	🌣 전 주 🕲 :
M Gmail 💿 YouTube 💡 Maps 肯 Beneficial Cl	naracteri	All Bookmarks
Journal of fo	ood science and technology (Iran) 💿 verianiaprilia 🕒 📖 🕐 📀 🚳 🤇	Î
Personal Information	on (?	
	Brief profile Full profile Edit account settings Submit Your Article Track Your Article	Â
Username	verianiaprilia	
Full name	Veriani Aprilia	
Real registration date	2024/01/18 - 23:54	
Email address	verianiaprilia@almaata.ac.id	
Institution / University	Universitas Alma Ata	
Last education field		
Telephone - Office/Wo	rk	
Fax		
Mobile (International fe	ormat) +62 85802681312	
Full Address		•
	Back to Profiles List En FA HOME	
	Created in : 0.28 seconds with 97 queries by YEKTAWEB 4642	_
Mostly cloudy	🛛 🔾 Search 🛛 🚛 🖬 🚺 🗿 🧑 🧖 🦛 📮 🗐 💞 🐖 🔷 🦄	[≈] ⊄× ⊡ 10:20 AM ♀ 🥋

1. Proses Submit (18 Januari 2024)



Article Profile - Tarbiat Modares +	-	o x
← → C 🔄 fsct.modares.ac.ir/article_profile.php?mod=article&&a_code=A-10-80594-1&user_id=80594&&slc_lang=en&sid=7&pcp=auth&vatcls=accepted_published	☆ む	🕲 :
M Gmail 🖸 YouTube 💡 Maps 👔 Beneficial Characteri	🗅 AI	l Bookmarks
من من المعندي الم معندي المعندي الم	- Menu	Î
nurul.kusumawardani@almaata.ac.id		
 Rizal Fauzi - M.Clin.Pharm. Department of Pharmacy. Universitas Alma Ata Jl. Brawijaya 99. Yogyakarta 55183. Indonesia rizalfauzi⊛almaata.ac.id		
– – – Daru Estiningsih – Dr. Department of Pharmacy, Universitas Alma Ata Jl. Brawijaya 99, Yogyakarta 55183. Indonesia – – – daru_estiningsih⊛almaata.ac.id ––––––––––––––––––––––––––––––––––––		
 Effatul Afifah - Dr. Department of Nutrition Universitas Alma Ata Jl. Brawijaya 99, Yogyakarta 55183, Indonesia effatulafifah@almaata.ac.id 		
 Dwi Kusumawati - S.Gz Department of Nutrition. Universitas Alma Ata Jl. Brawijaya 99. Yogyakarta 55183. Indonesiadwikey09@gmail.com		
 Imroatul Anifa - S.Gz 1Department of Nutrition Universitas Alma Ata Jl. Brawijaya 99, Yogyakarta 55183. Indonesia imroatulanifa08⊕gmail.com 		
 Aprilinna Effendi – S.Gz Department of Nutrition. Universitas Alma Ata Jl. Brawijaya 99. Yogyakarta 55183. Indonesia – – – alinnaeff.044@gmail.com 		
 Ashifudin Ashifudin - Apt. PT Aksamala Adi Andana ashifudin⊜aksamala.co.id 		
	9:50 AM	~ ~
In mic - su	6/21/2024	45 - 7

← → C (fsct.modares.a	ac.ir/article_profi	e.php?mod=articl	e&&a_code=A-10-80	594-1&user_i	d=80594&&slc_lang	g=en&sid=7&p	cp=auth&v	vatcls=accepted_	published 🍳 🕁	± 1 €	, 🔞 :
M Gmail 🔹 YouTu	ibe 💡 Maps	Beneficial Chara	teri								🗅	All Bookmarks
🜍 🛛 Google Chrom	ie isn't your default	browser Set	as default									×
	piat Modares U rnals System	Iniversity						فارسى	⊖ Login	Q Search	Menu	•
									Paragraphs: 0, \	Nords: 0, Characters: 0		
					Submit	Reset						
	Sent Emails											
	Code	Sender	Subject						Send Date	Email Bod	У	
	958405 973950			science and technolog cles review system – I		ved your article - ID):/3489		2024/01/19			
	973950			tus changed in Journal		and tashnalam; ()	Iran) ID.72490		2024/02/28			
	393940		Tour article sta	tus changed in Journal	of 1000 scient	e and technology ()	II all) = 112:73489	,	2024704727			
					Back to you	r private page						
F	Readers	Auth	ors	Editors		Peer Reviewing	Cont	act us	Ab	out Yektaweb		-
Partly sunny						🧿 💽 🖕		× 🦉	1	<u>^</u> ক্	≫ 5:58 AI 8/31/202	4 🌻 🥋

1	Sensory and Physical Properties of Jelly Candy Added with Porang
2	(Amorphophallus oncophyllus) Macerated with Strobilanthes crispus as
3	A Low-Sugar Food Product
4	
5	ABSTRACT
6	
7	Porang (Amorphophallus oncophyllus) is a local food source that may be developed to address food security
8	concern. Diversification in processing should be done to increase its consumption. Jelly candy with porang added
9	that has been macerated with Strobilanthes crispus (PMS) was developed to be a low-sugar food product with
10	functional antihyperglycemic properties. This study aimed to evaluate the sensory and physical properties of this
11	jelly candy, including its color and texture. Jelly candy was made from carrageenan, jelly flour, gelatin, dragon fruit,
12	corn sugar, citric acid, strawberry flavor. The treatment was the amount of PMS, namely: 0.2, 0.5, 0.7, 0.9%. The
13	sensory evaluation was carried out using hedonic scale, while colour and texture profile properties were each
14	analyzed using a chromameter and texture analyzer. The sensory evaluation results showed that PMS added in a
15	concentration of 0.7% was preferred for the texture and the taste. For the color properties, an increase in PMS
16	resulted in an increase in the L value (lightness) (with a range of 17.53-20.64), but a decrease in a value (red-green
17	component) (with a range of 3.85-6.27). However, this did not affect the b value (yellow-blue components) (with a
18	range of 4.54-4.88). For the texture profiles, increasing the PMS caused a decrease in the hardness bite 1,
19	gumminess, fracture, and chewiness, but an increase in cohesiveness. It did not affect the adhesiveness and
20	springiness. This study found that PMS concentration in jelly candy affected the preferences of texture and taste
21	and also the physical properties of L and a value. For the texture profiles, it affected the hardness bite 1, gumminess,
22	fracture, chewiness, and cohesiveness.
23	Keywords: porang, Strobilanthes crispus, texture, color, sensory
24	
25	*Correspondent: Veriani Aprilia
26	verianiaprilia@almaata.ac.id
27	
28	Published by Universitas Airlangga and IAGIKMI
29	
30	1-INTRODUCTION

31 Food security relates to fulfilling a person's food and ensuring it is of sufficient quantity and quality, while 32 also ensuring it is safe, diverse, nutritious, equitable, and affordable so that one can live a healthy and productive 33 life [1]. Food security can be indicated by the number of nutritional problems in a country. According to UNICEF 34 data, the prevalence of malnutrition, calculated from the number of stunting cases, reached 22.3% in 2022. This 35 prevalence has decreased since 2020, but the decline is gentle at around 0.2-0.3% per year. On the other hand, 36 between 2005 and 2022, the problem of overnutrition has not decreased, constantly at the number of 5.5%[2]. 37 Based on this phenomenon, food security is still a global problem. Apart from insufficient food sources leading to 38 malnutrition, welfare inequality also led to overnutrition in certain populations.

The prevalence of overnutrition is not as high as the prevalence of undernutrition, but this problem has not decreased from year to year. Handling overnutrition status is important because of its risks to the occurrence of metabolic diseases, such as diabetes mellitus (DM). This disease is still the cause of death in the world [3]. Those with DM can treat this disease using chemical or herbal methods. Maintaining a dietary pattern is also a must for DM patients to control blood sugar level.

Staple foods and snacks for people with DM have been developed, and foods with low-glycemic index properties are especially good for this population. Porang (*Amorphophallus oncophyllus*) is a tuber with a low glycemic index that contains the bioactive substance glucomannan, which has been proven to reduce blood glucose level [4]. Glucomannan has been widely diversified for the sake of consumers' enjoyment. However, when glucomannan is in the form of porang flour, it is more affordable. Despite this, the calcium oxalate content of porang flour is worth consideration, as it poses a risk for the development of a kidney disorder [5].

A porang flour with a lower calcium oxalate content was developed by macerating porang flour with an ethanolic extract of *Strobilanthes crispus*. The ability of this flour to lower blood glucose levels has been proven preclinically [4] and a toxicity study has also been conducted on it [6]. It is important for this flour to be used in the production of food products so that it is easier to consume it daily. The development of jelly candy that had porang macerated with *Strobilanthes crispus* (PMS) added to them was carried out as a snack food that was expected to control blood glucose levels. This study aimed to evaluate the sensory and physical properties of this jelly candy, including its color and texture.

57

58

- 59 2. MATERIALS AND METHODS
- 60 2.1. Materials

61 Porang was obtained from the Porang Nusantara Activist Association branch of Boyolali, North Java,

62 Indonesia. The PMS was then produced based on an Indonesian submission patent (no S00202006668) [7].

63

64 2.2. Production of jelly candy with PMS added 65 The jelly candy was made from carrageenan, jelly flour, gelatin, dragon fruit, corn sugar, citric acid, 66 strawberry flavor. Its composition was based on an Indonesia submission patent (no S00202211830) [8]. The 67 materials were mixed, cooked, and molded [9]. The PMS was added in different concentration (0.2, 0.5, 0.7, 0.9% 68 for F1, F2, F3, and F4, respectively). 69 70 2.3. Sensory analysis 71 The preferences of jelly candy were analyzed by hedonic test using 30 semi-trained panelists. The inclusion 72 criteria of panelists were had passed the sensory lesson, healthy, not drinking, not smoking, and willing to be a 73 panelist. The panelists were asked to eat the samples and write their preferences of color, taste, flavor, texture, 74 and overall [10]. A five hedonic scale was used with 1 (extremely dislike), 2 (dislike), 3 (slightly like), 4 (like), 5 75 (extremely like). 76 77 2.4. Color measurement 78 The colors of jelly were expressed in three dimensions: lightness L*, redness a*, and yellowness b*. These 79 colors were measured by using a chromameter CR-400 (Konica Minolta Business Technologies, Inc., Tokyo, Japan). 80 The chromameter was adjusted for illuminant C. It was then standardized using a white reflector plate. the color of 81 jelly was measured by using the base material color measurement apparatus. 82 83 2.5. Texture profile analysis 84 A texture profile analysis was performed as hardness bite 1, gumminess, fracture, chewiness, cohesiveness, 85 adhesiveness, and springiness index. These elements were analyzed using a CT3 texture analyzer (Brookfield 86 Engineering Laboratories, Inc., USA). 87 88 2.6. Statistical analysis 89 Software called SPSS 16.0 was utilized for statistical analysis. A one-way analysis of variance (ANOVA) was used to 90 analyze the data. Duncan's multiple range test (DMRT) was used to compare means at p<0.05. 91 92 3. RESULTS AND DISCUSSION 93 3.1. Sensory properties 94 Thirty panelists scored the sensory attributes based on the preference or acceptance of color, flavor, taste,

95 texture, and overall. The preference scores were above 3 in all sensory attributes which means jelly was slightly 96 liked. Table 1 shows that the addition distinctive concentration of PMS did not affect the color, flavor, and overall 97 preferences of jelly candy (p>0.05). However, the texture and taste were affected (p<0.05) by the addition of PMS. 98 The highest scores of preferences for taste and texture were observed in F3 samples. The taste attribute was mainly 99 influenced by the inclusion of dragon fruit, while the texture was affected by the combination of polysaccharides of 100 gelatine, glucomannan in PMS, and carrageenan [11]. This sensory information is needed in the food industry to 101 describe the acceptability of consumers [10].

- 102
- 103

Table 1. Sensory properties of jelly candy in different concentration of porang

104

105

106

107

108

macerated with Strobilanthes crispus

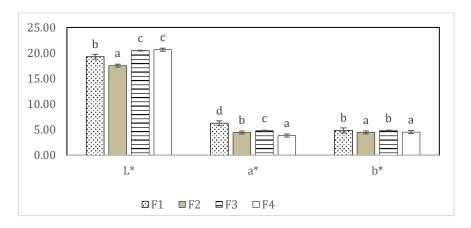
Sensory	F1	F2	F3	F4
Attributes				
Color	3.90±0.71ª	3.87±0.63ª	3.70±0.70ª	3.57±0.82
Flavor	3.43±0.77ª	3.60±0.72ª	3.53±0.94ª	3.20±0.89
Taste	3.40±0.77 ^{ab}	3.40±0.81 ^{ab}	3.73±0.83 ^b	3.13±0.97
Texture	3.23±0.63ª	3.53±0.94 ^{ab}	3.73±0.87 ^b	3.20±0.89
Overall	3.33±0.66ª	3.57±0.77ª	3.70±0.75ª	3.33±0.99
	3.33±0.66ª , F3, and F4 were t			
0.7 <i>,</i> 0.9%, re	spectively. Means	with distinctive	letters within the	e same row a
	different (p<0.05).			

109 **3.2.** Color properties

110 Based on Figure 1, the lightness (L*) values of jelly candy were in the range of 17.53–20.64, which indicated 111 white. The L* values tended to increase with the addition of up to 0.7% PMS (F3) (p < 0.05), except for F2. This 112 indicates that the addition of PMS increased the brightness of the candy. The jelly candy used in this study had a 113 dark purple coloration due to the addition of a natural colorant from dragon fruit. Theoretically, there were also 114 yellow carotene and polyphenols in the PMS that were susceptible to oxidation, which resulted in a brown color 115 [12][13][14]. 116 The a* values that were in the range of 3.85–6.27 indicated the red colors of jelly (Figure 1). There was a 117 decrease in redness as more porang was added (p < 0.05). The red color in the jelly candy came from the betacyanin 118 pigment of the dragon fruit [15]. The addition of PMS reduced the concentration of betacyanin in the candy, thus

119 reducing redness.

123



125	Fig 1. Three dimensions colours of the jelly candy in different concentration of
126	porang macerated with Strobilanthes crispus: L* (lightness), a* (redness: green
127	to red), b* (yellowness: blue to yellow). F1, F2, F3, and F4 were the jelly candy
128	with the concentration of 0.2, 0.5, 0.7, 0.9%, respectively.

129

124

130 3.3. Texture profile

131 Table 2 shows the effect of PMS concentration on the texture profiles of the jelly candy. In this study, the 132 hardness values decreased gradually and significantly with increasing concentrations, from 56.4 N in F1 to 19.42 in 133 F4 (p < 0.05). This observation is different from that of previous research that used carrageenan and pectin as 134 hydrocolloids. It was reported that hardness increased with increasing hydrocolloid concentration [16]. 135 Glucomannan is an active compound that has been proven to have the ability to absorb up to 200 mL of water per 136 gram [17] and form a gel [18]. This water absorption ability was influenced by the hydroxyl, carbonyl, and acetyl 137 groups [18]. The gel-forming ability of glucomannan was synergistic with that of carrageenan [19], but in this study, 138 the gel strength was weakened. This was possible because the glucomannan in PMS may not have effectively 139 bonded with carrageenan and gelatin. The addition of PMS decreased the concentration of carrageenan, which 140 increased the gel strength of the candy [16]. Moreover, the strong hydrogen bonds in glucomannan affected its 141 inability to absorb water, resulting in incomplete gel formation. 142

142The cohesiveness values of candy were in the range of 0.62–0.67 (Table 2). F1 was not significantly different143from F2 and F3. Only F3 showed a value different from that of F4. This value is relatively higher than those reported144in a previous study that used carrageenan and pectin (0.31–0.33) [16]. The cohesiveness values indicated internal

bond strength, so the lower the value, the smaller the internal bond strength, and the easier it is to chew [20].

- The adhesiveness values of the jelly candy (Table 2) were not significantly different at all PMS concentrations (p > 0.05). This means that the addition of PMS did not change the adhesiveness value. The adhesiveness values indicated the level of stickiness or ability to stick to other objects around the candy, such as packaging and plates [21]. Compared to the results of a prior study that used gelatin as a hydrocolloid, this was relatively higher [22].
- The gumminess of the candy declined with increasing PMS concentration (p < 0.05) (Table 2). This value was positively related to the hardness value and is defined as the energy required to reduce the size of food [11,16]. In this study, the gumminess values appeared to significantly decline from 35.11 to 13.05, which was in line with the reduction in hardness values. These values were also lower than those of other candies made with hydrocolloids of carrageenan and pectin [11]. This was due to the different ratios of carrageenan and konjac used. Moreover, konjac
- 155 was used as pure flour, whereas porang was used as raw flour.
- The fracture values of the jelly candy in this study were almost similar at all PMS concentrations, except for F4, which had a significantly lower value (p < 0.05) (Table 2). The lower value was related to the ease of breaking [23].
- The springiness values were generally not significantly different in almost all samples, with the values ranging from 0.89 to 0.91, except for F3, which proved to be the lowest (p < 0.05) (Table 2). These values were often related to the elasticity, that is, the ability to return to the original shape after deformation. The springiness value in this study had the same tendency as in previous research, especially because it was inversely proportional to the hardness value [11].
- The chewiness values of the jelly candy tended to decrease with increasing PMS concentration (p < 0.05) (Table 2). This was not in line with another study that found an increase in the chewiness value with an increase in hydrocolloids, especially carrageenan [22] [16]. In this study, the concentrations of carrageenan and gelatin decreased with increasing PMS concentration, reducing chewiness.
- 168
- 169 **Table 2**. Texture profiles of jelly candy with different concentrations of porang macerated with
- 170 Strobilanthes crispus

Texture parameters	F1	F2	F3	F4
Hardness bite 1 (N)	56.40±5.27 ^d	47.58±1.62 ^c	41.08±3.16 ^b	19.42±1.41 ^a
Cohesiveness	0.62±0.30 ^{ab}	0.66±0.03 ^b	0.60±0.01ª	0.67±0.03 ^b
Adhesiveness (Nmm)	0.47±0.28ª	0.80±0.20ª	0.93±0.45ª	0.78±0.24ª
Gumminess	35.11±2.23 ^d	31.19±0.75°	24.51±2.44 ^b	13.05±0.55ª

		Fracture (N)	2.64±0.19 ^b	2.44±0.09 ^b	2.37±0.12 ^b	2.09±0.15ª
		Springiness index	0.91±0.02 ^b	0.91±0.01 ^b	0.87±0.02ª	0.89±0.01 ^b
		Chewiness	3.17±2.08 ^d	2.84±0.94 ^c	2.12±1.97 ^b	1.17±0.59ª
171		Notes: F1, F2, F3, and F4 w	ere the jelly candy w	vith the concentra	ation of 0.2, 0.5, (0.7, 0.9%, respectively.
172						
173	4. CON	CLUSIONS				
174		This study found that add	ition distinctive cond	centration of PM	S affected the p	references of texture and
175	taste.	The physical measurement	of lightness (L) and	d redness (a) wa	as also affected.	For the texture profiles,
176	increas	ing the PMS concentration	caused a decrease i	n hardness bite 2	1, gumminess, fra	acture, and chewiness but
177	an incr	ease in cohesiveness. It did r	not affect adhesivene	ess and springines	ss. This research is	s important for developing
178	new fo	od products as sustainable	food sources and det	termining the gov	vernance of food	security.
179						
180	ACKNC	OWLEDGEMENT				
181		The study was funded by	DRTPM Ditjen Diktir	ristek, Kemdikbu	dristek Republik	Indonesia through PTUPT
182	2023, f	or which the authors are ap	preciative.			
183						
184	CONFL	ICT OF INTEREST AND FUNE	DING DISCLOSURE			
185		All authors have no conflic	t of interest in this a	rticle. This resear	ch was funded by	DRTPM Ditjen Diktiristek,
186	Kemdil	kbudristek Republik Indones	ia.			
187						
188	REFER	ENCES				
189	[1]	Rahayu WP, Septiani I. Th	e Role of Food Scien	ce and Technolog	gy for Indonesian	Indigenous Food Product
190		Development To Achieve	Food Security. Indon	es Food Nutr Pro	og 2021;17:12.	
191		https://doi.org/10.22146/	/ifnp.53294.			
192	[2]	UNICEF. UNICEF/WHO/W	orld Bank Joint Child	Malnutrition Est	imates (Global ar	nd Regional). 2023.
193	[3]	Association AD. Classificat	ion and Diagnosis of	Diabetes Melitu	s. Diabetes Care 2	2015;38.
194	[4]	Ariftiyana S, Nurfikasari L,	Murniyati D, Prasto	wo A, Kurniasari	Y, Hadi H, et al. P	orang (Amorphophallus
195		oncophyllus) Flour Macer	ated with Strobilanth	nes crispus Reduc	ed the Blood Glu	cose Levels of
196		Streptozotocin-Induced D	iabetic Rats. Open A	ccess Maced J M	ed Sci 2022;10:12	27–31.
197		https://doi.org/10.3889/c	oamjms.2022.9505.			
198	[5]	Aprilia V, Kusumawardani	N, Fauzi R, Estinigns	ih D, Kusumawat	i D. Calcium oxala	ate levels , glucomannan
199		levels , and antioxidative a	activities of different	sized Amorphop	hallus oncophyllu	us particles and the

200		maceration of Strobilanthes crispus Calcium oxalate levels , glucomannan levels , and antioxidative
201		activities of di. IOP Conf. Ser. Earth Env, 2023, p. 0–6. https://doi.org/10.1088/1755-
202		1315/1241/1/012088.
203	[6]	A RQ, Hasanah U, Hadi H, Mustofa M, Nurinda E, Kurniasari Y, et al. Acute Toxicity Study of Porang (
204		Amorphophallus oncophyllus) Flour Macerated with Strobilanthes crispus in Wistar Rats 2021;9:976–81.
205	[7]	Aprilia V, Nurinda E, Alpina L, Hadi H, Ariftiyana S, Kurniasari Y. Proses reduksi kalsium oksalat pada
206		tepung porang (Amorphophallus oncophyllus) dengan maserasi ekstrak daun keji beling (Strobilanthes
207		crispa). S00202006668, 2020.
208	[8]	Aprilia V, Fauzi R, Kusumawardani N, Estiningsih D, Kusumawati D, Effendi A, et al. Komposisi Permen Jeli
209		Rendah Kalori dengan Penambahan Porang Maserasi Keji Beling. S00202211830, 2022.
210	[9]	Amalia RR, Lestari E, Safitri NE. Pemanfaatan Jagung (Zea mays) Sebagai Bahan Tambahan Dalam
211		Pembuatan Permen Jelly. Teknol Pangan Media Inf Dan Komun Ilm Teknol Pertan 2021;12:123–30.
212		https://doi.org/https://doi.org/10.35891/tp.v12i1.2163.
213	[10]	Afzaal M, Saeed F, Ateeq H, Ahmed A, Ahmad A, Tufail T, et al. Encapsulation of Bifidobacterium bifidum
214		by internal gelation method to access the viability in cheddar cheese and under simulated
215		gastrointestinal conditions. Food Sci Nutr 2020;8:2739–47. https://doi.org/10.1002/fsn3.1562.
216	[11]	Kusumaningrum A, Parnanto NHR, Atmaka W. Kajian Pengaruh Variasi Konsentrasi Karaginan-Konjak
217		Sebagai Gelling Agent Terhadapa Karakteristik Fisik, Kimia, dan Sensoris Permen Jelly Buah Labu Kuning
218		(Cucurbita maxima). J Teknosains Pangan 2016;5:1–11.
219	[12]	Wardhani DH, Atmadja AA, Nugraha CR. Pencegahan Pencoklatan Enzimatik pada Porang Kuning
220		(Amorphophallus oncophyllus). J Reakt 2017;17:104–10.
221	[13]	Kumoro AC, Amyranti M, Retnowati DS, Ratnawati R. Browning Prevention of Chips from Freshly
222		Harvested Porang (Amorphophallus oncophyllus) Tubers through Immersion in Ascorbic Acid Solutions at
223		Various Times. J Phys Conf Ser 2019;1295:1–6. https://doi.org/10.1088/1742-6596/1295/1/012023.
224	[14]	Amyranti M. Browning Prevention of Flour from Freshly Harvested Porang (Amorphophallus oncophyllus)
225		Tubers through Immersion in Sodium Metabisulfite at Various Times. Unistek 2020;7:1–5.
226		https://doi.org/10.33592/unistek.v7i1.474.
227	[15]	Putri WDR, Nurbaya SR, Murtini ES. Microencapsulation of Betacyanin Extract from Red Dragon Fruit
228		Peel. Curr Res Nutr Food Sci 2021;9:953–60. https://doi.org/10.12944/CRNFSJ.9.3.22.
229	[16]	Soedirga LC, Marchellin. Physicochemical Properties of Jelly Candy Made with Pectin from Red Dragon
230		Fruit Peel in Combination with Carrageenan. Caraka Tani J Sustain Agric 2022;37:1–14.

231 https://doi.org/10.20961/carakatani.v37i1.53798.

- 232 [17] Kok MS, Abdelhameed AS, Ang S, Morris GA, Harding SE, Ko MS. A novel global hydrodynamic analysis of
- 233 the molecular flexibility of the dietary fibre polysaccharide konjac glucomannan. Food Hydrocoll
- 234 2009;23:1910-7. https://doi.org/10.1016/j.foodhyd.2009.02.002.
- 235 [18] Aanisah N, Wardhana YW, Chaerunisaa AY, Budiman A. Review on Modification of Glucomannan as an
- 236 Excipient in Solid Dosage Forms. Polymers (Basel) 2022;14:1–19.
- 237 https://doi.org/10.3390/polym14132550.
- 238 [19] Hu Y, Tian J, Zou J, Yuan X, Li J, Liang H, et al. Partial removal of acetyl groups in konjac glucomannan
- 239 significantly improved the rheological properties and texture of konjac glucomannan and k-carrageenan 240 blends. Int J Biol Macromol 2019;123:1165–71. https://doi.org/10.1016/j.ijbiomac.2018.10.190.
- 241
- [20] Hurler J, Škalko-Basnet N. Potentials of Chitosan-Based Delivery Systems in Wound Therapy: Bioadhesion
- 242 Study. J Funct Biomater 2012;3:37–48. https://doi.org/10.3390/jfb3010037.
- 243 [21] Shaliha, Abduh, Hintono A. Aktivitas antioksidan, tekstur, dan kecerahan ubi jalar ungu (Ipomoea batatas) 244 yang dikukus pada berbagai lama waktu pemanasan. J Apl Teknol Pangan 2017;6:141-60.
- 245 [22] Yusof N, Jaswir I, Jamal P, Jami MS. Texture Profile Analysis (TPA) of the jelly dessert prepared from halal
- 246 gelatin extracted using High Pressure Processing (HPP). Malaysian J Fundam Appl Sci 2019;15:604–8.
- 247 https://doi.org/10.11113/mjfas.v15n4.1583.
- 248 [23] John M. Principles of Food Chemistry Third Edition. Science (80-) 1999:500.

TMU Press's Commitment Form for

<u>Publication Ethics Observance</u>, <u>Disclosure of Potential Conflicts of</u> <u>Interests</u> and <u>Authors Introduction</u>

Commitment to scholarly publishing ethics and introduction of the connector author

We, the authors of the article entitled " Sensory and Physical Properties of Jelly Candy Added with Porang (Amorphophallus oncophyllus) Macerated with Strobilanthes crispus as A Low-Sugar Food Product."

approve to send this article to Journal of Food Science and Technology (Iran) and declare that this article is not under revision in any other scholarly journals at the time of submission to Journal of Food Science and Technology (Iran) and will not be sent to any other scholarly journal during the revision at Journal of Food Science and Technology (Iran) until the definite answer about it. We choose ... (one of the authors) as the **connector author** and delegate all the responsibility of the article to him/her regarding to follow the relation with the Journal of Food Science and Technology (Iran).

Disclosure of Potential Conflicts of Interests

If this article is extracted from a dissertation or research project, write down its specifications:

Our research project title was The Development of Neutraceutical Products from Porang (*Amorphophallus oncophyllus*) Macerated with *Strobilanthes crispus* (PMS). The research was divided into three steps, namely 1) teratogenic study of PMS; 2) Production of jelly and drinking Product; 3) Clinically study of the product. This paper is one of the output from step 2.

Who have funded the research that has resulted in production of this article? The study was funded by DRTPM Ditjen Diktiristek, Kemdikbudristek Republik Indonesia through PTUPT 2023

Clearly mention the potential conflicts of interest between each of the contributing factors in the production of this article (sponsors, scholars, and writers).

All authors have no conflict of interest in this article.

Introducing the authors, their order of appearance and their contribution

We, the authors (names and orders of appearance are as the below table), by awareness of the nonchangeability of the names, orders of appearance and information of authors (no authors can be added or removed at all) declare that we all have contributed in producing this article (doing the researches or writing the article) and no names have been added without having an effective role to the article. From the following authors, the row No 1 is introduced as the correspondent author whose name will come as this on the published article. Corresponding author Email: verianiaprilia@almaata.ac.id

Order	Name ¹	Name ¹ Last Affiliation ³		Contribution ⁴	Signature ⁵
		Degree ²			
	Veriani Aprilia	Doctor of Food	Department of Nutrition, Universitas	- Project leader	101
1		Science	Alma Ata	- Design the	Auf
				concept	v
	Nurul Kusumawardani	Master of	Department of Pharmacy, Universitas	Design the	90
2		Pharmacy	Alma Ata	concept	Allama
	Rizal Fauzi	Master of	Department of Pharmacy, Universitas	Design the	
3		Pharmacy	Alma Ata	concept	ATT/S-
	Daru Estiningsih	Doctor of	Department of Pharmacy, Universitas	Design the	
4		Pharmacy	Alma Ata	concept	SPS-
	Effatul Afifah	Doctor of	Department of Nutrition, Universitas	Formulation of	
5		Nutrition	Alma Ata	jelly	- A
	Dwi Kusumawati	Bachelor of	Department of Nutrition, Universitas	Production of	,
6		Nutrition	Alma Ata	jelly, evaluation	Taik
				of the product	
	Imroatul Anifa	Bachelor of	Department of Nutrition, Universitas	Production of	The
7		Nutrition	Alma Ata	jelly, evaluation	Ma
				of the product	(- 1
	Aprilinna Effendi	Bachelor of	Department of Nutrition, Universitas	Production of	۸.
8		Nutrition	Alma Ata	jelly, evaluation	Arsto
				of the product	I IN
					•

¹The whole name of each person as it should be written in the article;

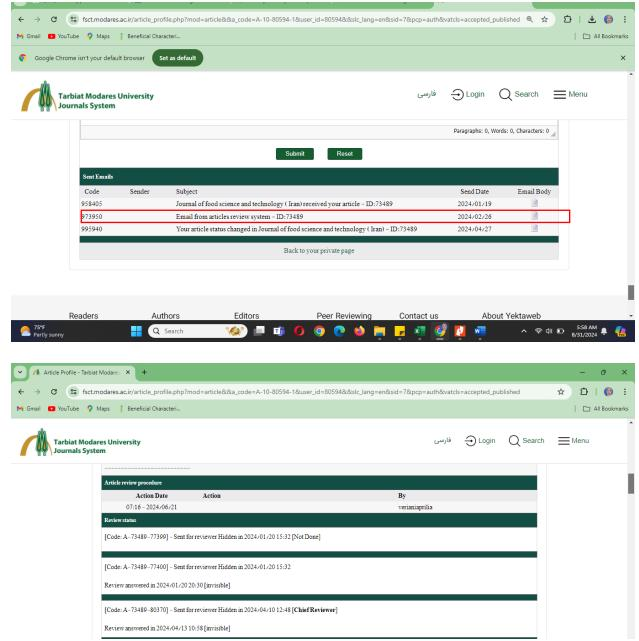
³Affiliation for each author must be accurately as

"Group or Department, School or Research Center, University or Institute, City, Country"

⁴ Main/Subsidiary Researcher, Data Analyzer, Writer of the Introduction, Writer of the Discussion, or Methodologist; the contribution

must be declared as percentage (must be 100% as whole).

⁵ Each author MUST sign his/her name row.



2. Proses Reviu (19 Januari 2024 s.d. 26 Februari 2024)

← → G ==	fsct.modares.ac.ir/article_profile.php?mod=article&&a_cod	e=A-10-80594-1&user	_id=80594&&slc_	lang=en&sid=7&pcp=	auth&vatc	s=accepted_pu	blished 🖌	2) 도 주	😰 :
M Gmail 🔹 YouTube	💡 Maps 👔 Beneficial Characteri							🗅 4	All Bookmarks
Tarbiat N Journals	lodares University System				فارسى	⊖ Login	Q Search	- Menu	-
	Attachments:								
	 File name 	Date	Size	Sender		Viewed?	Get		
	mdrsjms-attach-48508.docx 1 - فراگذاری فایل های پیوست-Uploading attachments	-1 2024/01/19	24 KB			No			- 1
	Comments								
	Comment written at $2024/02/15$ (12:32) by with the title	of reviewed_some_review	vers:						
	Dear Editor,								
	I am Veriani Aprilia the corresponding article author with in January 2024. thank you	the code FSCT-73489. C	ould I know the pro	gress review of my article	e? It has been	a long time since	I submitted		
	Regards								

Reviewers

Comments:

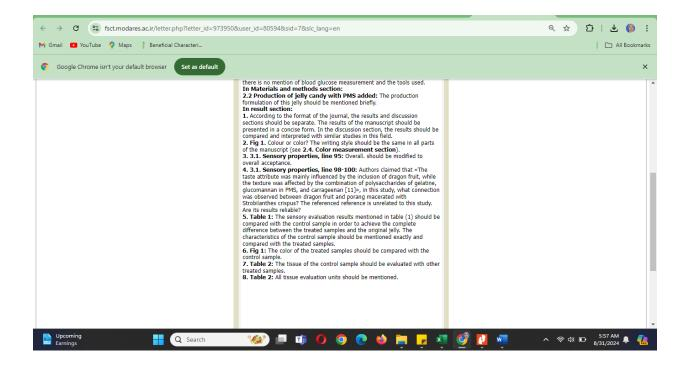
1. The title: It is better to mention the full scientific name of the plant in the text of the manuscript(introductionsection)informof *italic*.Introduction:

2. Line 48: What is the reason for the abundance of glucomannan, especially in porang flour? Its numerical value should be mentioned. 3. Line 49: What is the amount of calcium oxalate in Porang flour? Its toxicity on kidney function will not prevent its use in this study? Give more explanation. If possible, more similar nutritional studies of Porang powder should be mentioned? Being limited to a general reference cannot be a justification for the non-toxicity of this herbal compound. The authors should use the toxicity test of this their compound in study. 4. Line 54: The abbreviation of this plant (Strobilanthes crispus) should be mentioned in the first mention of its name in the text. Please, revised it. 5. Line 55-56: The authors claim or expect that this jelly candy will lead to lower blood glucose levels. However, in the materials and methods section, there is no mention of blood glucose measurement and the tools used. In **Materials** and methods section: 2.2 Production of jelly candy with PMS added: The production formulation of this jelly should be mentioned briefly.

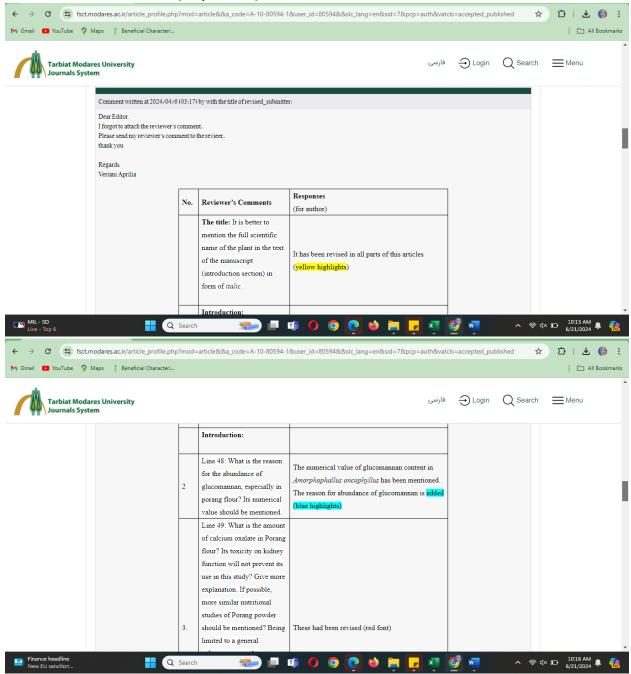
section: In result 1. According to the format of the journal, the results and discussion sections should be separate. The results of the manuscript should be presented in a concise form. In the discussion section, the results should be compared and interpreted with similar studies in this field. 2. Fig 1. Colour or color? The writing style should be the same in all parts of the manuscript Color (see 2.4. measurement section). 3. 3.1. Sensory properties, line 95: Overall. should be modified to overall acceptance. 4. 3.1. Sensory properties, line 98-100: Authors claimed that "The taste attribute was mainly influenced by the inclusion of dragon fruit, while the texture was affected by the combination of polysaccharides of gelatine, glucomannan in PMS, and carrageenan [11]», in this study, what connection was observed between dragon fruit and porang macerated with Strobilanthes

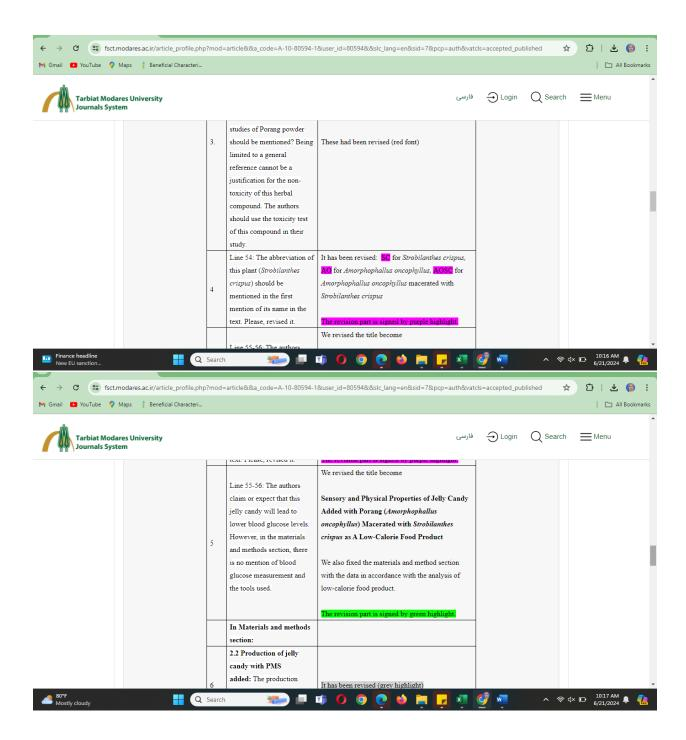
crispus? The referenced reference is unrelated to this study. Are its results reliable?
5. Table 1: The sensory evaluation results mentioned in table (1) should be compared with the control sample in order to achieve the complete difference between the treated samples and the original jelly. The characteristics of the control sample should be mentioned exactly and compared with the treated samples.
6. Fig 1: The color of the treated samples should be compared with the control sample.
7. Table 2: The tissue of the control sample should be evaluated with other treated samples.
8. Table 2: All tissue evaluation units should be mentioned.

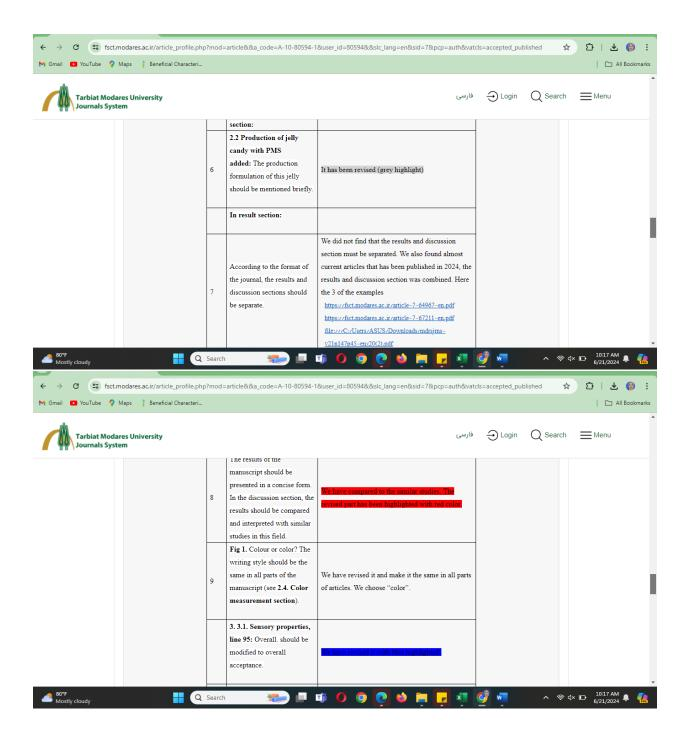
$\leftrightarrow \rightarrow$ C S fsct.modares.ac.ir/letter.php?letter_id=973950	&user_id=80594&sid=7&slc_lang=en	९ 🕁	ት 🛃 🚱 ፤
🎽 Gmail 💿 YouTube 💡 Maps 🕴 Beneficial Characteri			All Bookmarks
Google Chrome isn't your default browser			×
ATL-PHI Non-cent	TABLET MODARES UNIVERSITY DURINGLIS STATER Control of the state of the		



3. Proses Submit Revisi Artikel (6 April 2024)







ala					
Tarbiat Modares University Journals System		فارسى	→ Login	Q Search 📃	Menu
	4. 3.1. Sensory properties,				
	line 98-100: Authors claimed that «The taste				
	attribute was mainly				
	influenced by the inclusion				
	of dragon fruit, while the				
	texture was affected by the				
	combination of	Many thanks for your suggestion that make us re-			
	polysaccharides of gelatine,	read this statement. We agree with your comments			
	glucomannan in PMS, and	that there was no connection between dragon fruit			
	carrageenan [11]», in this	and AOSC. We try to revised this statement with the comments given by the panelist. The revised			
	study, what connection was	data was written in green font.			
	observed between dragon				
	fruit and porang macerated				
	with Strobilanthes				
	crispus? The referenced				
tigh winds 1 hour C (a) fsct.modares.ac.ir/article_profile ai (b) YouTube (c) Maps (c) Beneficial Charact	reference is unrelated to this Q Search e.php?mod=article&&a_code=A-10-80594-	18kuser_id=80594&&kslc_lang=en&sid=7&pcp=auth&vat	🔮 🚛	∧ ⊗ d× ⊡ lished ☆ Σ	10:18 AM 6/21/2024
n 1 hour	reference is unrelated to this Q Search e.php?mod=article&&a_code=A-10-80594-			lished 🖈 🖸	6/21/2024 -
n 1 hour	reference is unrelated to this Q Search e.php?mod=article&&a_code=A-10-80594-	1&user_id=80594&&slc_lang=en&sid=7&pcp=auth&vat		lished 🛧 🖸	6/21/2024 -
	e.php?mod=article&&a_code=A-10-80594- teri	1&user_id=80594&&slc_lang=en&sid=7&pcp=auth&vat		lished 🛧 🖸	6/21/2024 -
	e.php?mod=article&&a_code=A-10-80594- teri reliable? reliable? reliable I: The sensory	الاسser_id=80594&&sic_lang=en&sid=7&pcp=auth&vat فارسی		lished 🛧 🖸	6/21/2024 -
	e.php?mod=article&&a_code=A-10-80594- teri reliable? S. Table 1: The sensory evaluation results mentioned	الاسser_id=80594&&sic_lang=en&sid=7&pcp=auth&vat فارسی		lished 🛧 🖸	6/21/2024 -
	e.php?mod=article&&a_code=A-10-80594- teri	الاسser_id=80594&&sic_lang=en&sid=7&pcp=auth&vat فارسی		lished 🛧 🖸	6/21/2024 -
	e.php?mod=article&&a_code=A-10-80594- teri	الاسser_id=80594&&sic_lang=en&sid=7&pcp=auth&vat فارسی		lished 🛧 🖸	6/21/2024 -
	e.php?mod=article&&a_code=A-10-80594- teri	الاسعة: العالمة: الع المالية: المالية: العالمة: الع العالمة: العالمة: الع		lished 🛧 🖸	6/21/2024 -
	e.php?mod=article&&a_code=A-10-80594- teri	الاسیer_id=80594&&sic_lang=en&sid=7&pcp=auth&vat فارسی We have added the data of control, re-analysis, and		lished 🛧 🖸	6/21/2024 -
	e.php?mod=article&&a_code=A-10-80594- teri	الاسعة: العالمة: الع المالية: المالية: العالمة: الع العالمة: العالمة: الع		lished 🛧 🖸	6/21/2024 -
	reference is unrelated to this reference is unrelated to the composition of the composition of the compared with the control sample in order to achieve the complete difference between the treated samples and the original jelly. The	الاسیer_id=80594&&sic_lang=en&sid=7&pcp=auth&vat فارسی We have added the data of control, re-analysis, and		lished 🛧 🖸	6/21/2024 -
	reference is unrelated to this reference is unrelated to this reference is unrelated to this refunction of the second	الاسیer_id=80594&&sic_lang=en&sid=7&pcp=auth&vat فارسی We have added the data of control, re-analysis, and		lished 🛧 🖸	6/21/2024 -
	reference is unrelated to this reference is unrelated to the composition of the composition of the compared with the control sample in order to achieve the complete difference between the treated samples and the original jelly. The	الاسیer_id=80594&&sic_lang=en&sid=7&pcp=auth&vat فارسی We have added the data of control, re-analysis, and		lished 🛧 🖸	6/21/2024 -
	reference is unrelated to this reference is unrelated to the reference is the reference is the reference is the reference is the complete difference between the treated samples and the original jelly. The characteristics of the control sample should be mentioned is sample should be mentioned is apple should be mentioned is ap	الاسیer_id=80594&&sic_lang=en&sid=7&pcp=auth&vat فارسی We have added the data of control, re-analysis, and		lished 🛧 🖸	6/21/2024 -
	reference is unrelated to this reference is unrelated to the reference is unrelated to	الاسیer_id=80594&&sic_lang=en&sid=7&pcp=auth&vat فارسی We have added the data of control, re-analysis, and		lished 🛧 🖸	6/21/2024 -
a 1 hour C fsct.modares.ac.ir/article_profile for the p fsct.modares.ac.ir/article_profile fsct.modares.ac.ir/article_profile Tarbiat Modares University	<pre>reference is unrelated to this reference is unrelated to this reference is unrelated to this reference referenc</pre>	الاسیer_id=80594&&sic_lang=en&sid=7&pcp=auth&vat فارسی We have added the data of control, re-analysis, and		lished 🛧 🖸	6/21/2024 🝷
a 1 hour C fsct.modares.ac.ir/article_profile for the p fsct.modares.ac.ir/article_profile fsct.modares.ac.ir/article_profile Tarbiat Modares University	<pre>reference is unrelated to this reference is unrelated to this reference is unrelated to this reference refuture is the importance of the importance of</pre>	الاندي المعالم المعالم معالم المعالم الم		lished 🛧 🖸	6/21/2024 🝷

M Gmail 🖪 YouTube 💡 Maps 🕴 Beneficial Charact	ri			🗀 All B
Tarbiat Modares University Journals System		فارسى	⊖ Login Q Search	<u> </u>
	Table 2: The texture of the control sample should be evaluated with other treated samples.	We have added the data of control, re-analysis, and interpreted them (Table 3).		
	Table 2: All tissue evaluation units should be mentioned.	We have revised it.		

1	Sensory and Physical Properties of Jelly Candy Added with Porang
2	(Amorphophallus oncophyllus) Macerated with Strobilanthes crispus as
3	A Low-Calorie Food Product
4	
5	ABSTRACT
6	
7	Porang (Amorphophallus oncophyllus, AO) is a local food source that may be developed to address food security
8	concerns. Diversification in processing should be done to increase its consumption. Amorphophallus oncophyllus
9	macerated with Strobilanthes crispus (AOSC) was added to jelly candy, which was created as a low-calorie food
10	product with useful antihyperglycemic qualities. This study aimed to evaluate the sensory and physical properties
11	of jelly candy, including color and texture. Jelly candy varied in the concentration of AOSC, namely: 0.2, 0.5, 0.7,
12	and 0.9%. The content of macronutrients was analyzed to prove the calorie value of jelly. The sensory evaluation
13	was carried out using a hedonic scale, while color and texture profiles were each analyzed using a chromameter
14	and texture analyzer. Adding AOSC considerably decreased the calorie content of jelly by up to 35%, from 147
15	Kcal/100 g to between 94.74 and 104.18 Kcal/100 g. In comparison to the control, the addition of AOSC had the
16	same degree of preference in practically every attribute and did not affect total preferences. Additionally, it raised
17	the yellow-blue component (b* value) and the lightness (L* value), but decreased the red-green component (a*
18	value). While the cohesiveness, gumminess, and fracture values of the jelly candy decreased and the hardness
19	values increased, the addition of AOSC did not affect the springiness value. The results of this research will be crucial
20	in the development of new food products, particularly those that are low in calories and appealing to customers
21	due to their improved physical qualities.
22	Keywords: Amorphophallus oncophyllus, Strobilanthes crispus, texture, color, sensory
23	
24	*Correspondent: Veriani Aprilia
25	verianiaprilia@almaata.ac.id
26	
27	1. INTRODUCTION
28	Food security relates to fulfilling a person's food and ensuring it is of sufficient quantity and quality, while
29	also ensuring it is safe, diverse, nutritious, equitable, and affordable so that one can live a healthy and productive
30	life [1]. Food security can be indicated by the number of nutritional problems in a country. According to UNICEF

data, the prevalence of malnutrition, calculated from the number of stunting cases, reached 22.3% in 2022. This prevalence has decreased since 2020, but the decline is gentle at around 0.2-0.3% per year. On the other hand, between 2005 and 2022, the problem of overnutrition has not decreased, constantly at the number of 5.5%[2]. Based on this phenomenon, food security is still a global problem. Apart from insufficient food sources leading to malnutrition, welfare inequality also led to overnutrition in certain populations.

The prevalence of overnutrition is not as high as the prevalence of undernutrition, but this problem has not decreased from year to year. Handling overnutrition status is important because it risks the occurrence of metabolic diseases, such as diabetes mellitus (DM). This disease is still the cause of death in the world [3]. DM patients, apart from using drugs and herbs, can also use medical nutritional therapy. In medical nutrition therapy, it is important to pay attention to the regularity of the eating schedule, type, and number of calories of food consumed [4].

41 Low-calorie staple foods and snacks for people with DM have been developed. Amorphophallus oncophyllus 42 (AO) or a tuber known locally as porang has a high concentration of the beneficial compound glucomannan, 43 reaching 59-65% [5]. Glucomannan has been widely available and its demand has substantially increased. Its global 44 market size in 2022 was reported at US dollar 1.47 Bn and is expected to reach US dollar 1.83 Bn in 2029 [6]. It is 45 necessary because of its health benefits that has been investigated in several contexts. Research findings have 46 validated the nutritional benefits of this food, including its ability to reduce weight by satisfying hunger and 47 promoting fullness [7], control hyperglycemia, and hypercholesterolemia [8][9], and improve digestive tract health 48 [10]. The application of glucomannan is becoming more widespread mainly in food and pharmaceuticals include 49 encapsulation, emulsion, biodegradable film, thickener, binder, and many more [11].

50 However, the use of pure glucomannan is limited because of its great price. The consumption of raw AO 51 may be considered as another way to consume glucomannan. Raw AO was more nutritious than pure glucomannan 52 as particularly it not only contained carbohydrates and fiber, but also had protein, fat, mineral, and starch [12]. 53 Unfortunately, there was calcium oxalate in raw AO that may cause itching and long-term consumption had a risk 54 of kidney stones formation [13]. Naturally, the calcium oxalate in raw AO varies between 3.08-22.72% [14][15]. 55 Several methods, such as the use of ball mills, stamp mills, fractionation blowers, and chemicals such as ethanol, 56 ash, and sodium chloride, have been tried to reduce the amount of calcium oxalate in raw AO [16][17][18]. Another 57 way to lower the calcium oxalate concentration of AO was to employ an herbal approach by maceration with a 58 Strobilanthes crispus (SC) ethanolic extract. Preview research had demonstrated that it worked better than using 59 ethanol by itself. By using this method, the lowest amount of calcium oxalate could be reached, which was 0.2% 60 [13].

61 AO that has been macerated with an SC ethanolic extract had the special health benefits of reducing blood 62 glucose levels which is comparable to glibenclamide (commercial drug) and was better than using AO alone [8]. The

63	study of toxicity reported that AO macerated with SC ethanolic extract (AOSC) was safe to consume [19][20].
64	Raw AO has been widely applied to food products, but it still needs diversification to increase consumption.
65	The development of jelly candy added with AOSC was carried out as a low-calorie food product. This study aimed
66	to evaluate the sensory and physical properties of this jelly candy, including its color and texture.
67	
68	2. MATERIALS AND METHODS
69	2.1. Materials
70	AO was obtained from the Porang Nusantara Activist Association branch of Boyolali, North Java, Indonesia.
71	The AOSC was then produced based on an Indonesian submission patent (no S00202006668) [21].
72	
73	2.2. Production of jelly candy with AOSC added
74	The jelly candy was made from 17.5% mixed gum (carrageenan, jelly flour, gelatin) and dragon fruit, corn
75	sugar, citric acid, and strawberry flavor, based on an Indonesia submission patent (no S00202211830) [22]. The
76	materials were mixed, cooked, and molded [23]. The AOSC was added in different concentrations (0, 0.2, 0.5, 0.7,
77	and 0.9% for F0, F1, F2, F3, and F4, respectively).
78	
79	2.3. Analysis of macronutrient and energy values
80	Macronutrient analysis was based on the Association of Official Analytical Chemists (AOAC) [24]. The energy
81	values of jelly candy were then calculated using the Atwater factor [25].
82	
83	2.4. Sensory analysis
84	The preferences for jelly candy were analyzed by hedonic test using 30 semi-trained panelists. The inclusion
85	criteria of panelists were had passed the sensory lesson, were healthy, not drinking, not smoking, and were willing
86	to be a panelist. The panelists were asked to eat the samples and write their preferences of color, taste, flavor,
87	texture, and overall acceptance [26]. A five hedonic scale was used with 1 (extremely dislike), 2 (dislike), 3 (slightly
88	like), 4 (like), 5 (extremely like).
89	
90	2.4. Color measurement
91	The colors of jelly were expressed in three dimensions: lightness L*, redness a*, and yellowness b*. These
92	colors were measured by using a chromameter CR-400 (Konica Minolta Business Technologies, Inc., Tokyo, Japan).
93	The chromameter was adjusted for illuminant C. It was then standardized using a white reflector plate. The color of
94	the jelly was measured by using the base material color measurement apparatus.

2.5. Texture profile analysis					
A texture profile analy	vsis was performe	d as hardness bit	e 1, gumminess, t	fracture, chewines	ss, cohesiveness,
adhesiveness, and springines	ss index. These e	elements were a	analyzed using a	CT3 texture anal	yzer (Brookfield
Engineering Laboratories, Inc.	, USA).				
2.6. Statistical analysis					
Software called SPSS 2	16.0 was utilized	for statistical and	alysis. A one-way	analysis of varian	ce (ANOVA) was
used to analyze the data. Dun	ican's multiple rar	nge test (DMRT)	was used to com	pare means at p<0	0.05.
3. RESULTS AND DISCUSSION					
3.1. Macronutrient and energ					
	1. Macronutrient	and onormy valu	os of jolly candy j	n difforant	
concentrat	tion of <mark>Amorphop</mark>			n Strobilanthes	
		crispus (AOSC	2)		
Macronutrient and Energy	FO	F1	F2	F3	F4
Values					
Fat (%)	0.46±0.01 ^d	0.07±<0.01°	0.06±<0.01 ^{bc}	0.05±<0.01 ^{ab}	0.04±<0.01ª
Protein (%)	15.06±0.23 ^b	15.63±0.24 ^c	14.58±0.13ª	14.29±0.02ª	14.18±0.04ª
Carbohydrate (%)	20.80±0.08 ^e	8.36±0.23ª	11.34±0.24 ^d	10.69±0.03°	9.42±0.14 ^b
Energy values (Kcal/100 g)	147.56±0.47 ^e	96.58±0.09 ^b	104.18±0.46 ^d	100.35±0.03 ^c	94.74±0.72 ^a
	147.56±0.47 ^e F1, F2, F3, and				94.74±0.72ª
Notes: F0,		F4 were the je	lly candy added	AOSC with the	94.74±0.72ª

113

114The addition of AOSC significantly reduced fat, protein, and carbohydrate levels when compared to controls115(p<0.05) (Table 1). In detail, the more AOSC added to the jelly, the lower the fat and carbohydrate content, while</td>116the decrease in protein content only occurred with the addition of 0.2% AOSC. The addition of 0.5, 0.7, and 0.9% of117AOSC did not result in a decrease in protein levels.

118The values of the macronutrients might be used to calculate the calories. The calories in jelly were119considerably decreased by up to 35% when AOSC was added, from 147 Kcal/100 g to approximately 94.74–104.18120Kcal/100 g. Jelly candy can be served as much as 10 grams for each consumption and contains around 9.47-10.42

Kcal per piece of jelly candy. The main focus of dietary energy restriction for the management and treatment of type 2 diabetes has been weight loss using low-calorie diets (1200–1500 kcal/day) or very low-calorie diets (about 400–800 kcal/day) [27]. Snack foods typically provide around 15% of daily energy needs [4] or around 225 Kcal per day. With a fairly low number of calories per item, 9.47-10.42 Kcal/candy, this jelly candy is safe for diabetes sufferers to consume up to around 21 pieces of candy per day.

126

127 **3.2.** Sensory properties

128 Thirty panelists scored the sensory attributes based on the preference or acceptance of color, flavor, taste, 129 texture, and overall. The preference scores were above 3 in all sensory attributes which means jelly was slightly 130 liked. Table 2 shows that the addition of AOSC did not affect the overall acceptance of jelly candy (p>0.05). In 131 addition, for each attribute assessed, several formulas appeared to have the same level of preference compared to 132 the control (p>0.05). For example, in the color attribute, adding AOSC to a concentration of 0.7% (F3) did not reduce 133 the panelists' level of preference, as did the flavor attribute. Even on the texture attribute, the level of control 134 preference was not significantly different from all treatments (p>0.05). The highest scores of preferences for taste 135 and texture were observed in F3 samples. Some of the panelists commented that they received the taste of jelly 136 candy mainly from dragon fruit. They also described the texture of jelly candy as less-chewy, but had the unique 137 grainy texture from the presence of AOSC. The less-chewy may be caused by the inappropriate composition of 138 polysaccharides in jelly candy, like gelatine, glucomannan in AOSC, and carrageenan [28]. In previous research, it 139 was proven that konjac flour plays a role in forming a viscous solution, while κ -carrageenan forms a heat-induced, 140 brittle (hard) gel upon cooling [29]. This sensory information is needed in the food industry to describe the 141 acceptability of consumers [26].

- 142
- 143
- 144

Table 2. Sensory properties of jelly candy in different concentration of

Amorphophallus oncophyllus macerated with Strobilanthes crispus (AOSC)

Sensory Attributes	FO	F1	F2	F3	F4
Color	4.06±0.77 ^b	3.90±0.71 ^{ab}	3.87±0.63 ^{ab}	3.70±0.70 ^{ab}	3.57±0.82ª
Flavor	3.94±0.63 ^b	3.43±0.77ª	3.60±0.72 ^{ab}	3.53±0.94 ^{ab}	3.20±0.89ª
Taste	4.00±0.86 ^c	3.40±0.77 ^{ab}	3.40±0.81 ^{ab}	3.73±0.83 ^{bc}	3.13±0.97ª
Texture	3.42±0.99 ^{ab}	3.23±0.63ª	3.53±0.94 ^{ab}	3.73±0.87 ^b	3.20±0.89ª
Overall acceptance	3.68±0.65ª	3.33±0.66ª	3.57±0.77ª	3.70±0.75ª	3.33±0.99ª

145

Notes: F0, F1, F2, F3, and F4 were the jelly candy added AOSC with the

146

concentration of 0 (control), 0.2, 0.5, 0.7, 0.9%, respectively. Means with

147 148

distinctive letters within the same row are significantly different (p<0.05).

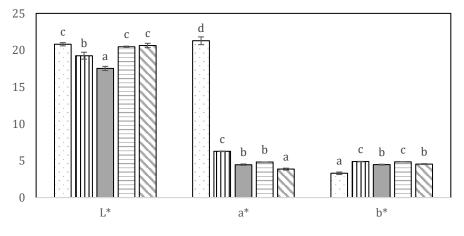
149 3.3. Color properties

Based on Figure 1, the lightness (L*) values of jelly candy were in the range of 17.53–20.64, which indicated white. Some treatment groups like F1 and F2 had lower values than the control, while F3 and F4 had the same value as the control. This indicates that the higher concentration of AOSC could increase the brightness of the candy. The jelly candy used in this study had a dark purple coloration due to the addition of a natural colorant from dragon fruit. Theoretically, there were also yellow carotene and polyphenols in the AOSC that were susceptible to oxidation, which resulted in a brown color [30][31][32]. The a* values of the control was declined significantly compared to the treatment group (p<0.05), yet the

157 treatment groups had almost the same values in the range of 3.85–6.27 (Figure 1). The a* values indicated the red 158 colors of the jelly. The red color in the jelly candy is influenced by the betacyanin pigment of the dragon fruit [33]. 159 The addition of AOSC reduced the concentration of betacyanin in the candy, thus reducing the redness.

160 The b* values of the candy were in the range of 4.54–4.88 (Figure 1). The addition of AOSC resulted in a bit 161 higher of b* values. The b* value indicated the blue color. This may have been caused by the degradation of the 162 color pigment, which may have resulted from the heating process [33].

163





165	Fig 1. Three dimensions colors of the jelly candy in different concentration of
166	Amorphophallus oncophyllus macerated with Strobilanthes crispus (AOSC): L*
167	(lightness), a* (redness: green to red), b* (yellowness: blue to yellow). F0, F1,
168	F2, F3, and F4 were the jelly candy with the concentration of AOSC 0 (control),
169	0.2, 0.5, 0.7, 0.9%, respectively. Various letters (a, b, c) in a group representing

170 the significant difference among the groups (p < 0.05) 171 172 173 3.3. Texture profile 174 Table 3 shows the effect of AOSC concentration on the texture profiles of the jelly candy. In this study, the 175 addition of AOSC increased the hardness values of jelly candy, proven by the significant differences between 176 treatment samples and control (p<0.05). The hardness values decreased gradually and significantly with increasing 177 concentrations, from 56.4 N in F1 to 19.42 in F4 (p<0.05). This observation is different from that of previous research 178 that used carrageenan and pectin as hydrocolloids. It was reported that hardness increased with increasing 179 hydrocolloid concentration [34]. Glucomannan is an active compound that has been proven to have the ability to 180 absorb up to 200 mL of water per gram [35] and form a gel [36]. This water absorption ability was influenced by the 181 hydroxyl, carbonyl, and acetyl groups [36]. The gel-forming ability of glucomannan was synergistic with that of 182 carrageenan [37] to form the helical carrageenan and konjac molecules through hydrogen bonding. However, the 183 high interaction between the two gums, particularly at the junction zones, could cause the konjac to stay un-gelled 184 and alter the viscosity characteristics, which would reduce the gel hardness [29]. Moreover, the addition of AOSC 185 decreased the concentration of carrageenan, which increased the gel strength of the candy [34]. The strong 186 hydrogen bonds in glucomannan affected its inability to absorb water, resulting in incomplete gel formation. 187 The cohesiveness values of candy added with AOSC were in the range of 0.62–0.67 (Table 3). F1 was not 188 significantly different from F2 and F3. Only F3 showed a value different from that of F4. All of the samples were 189 lower than the control (p<0.05). This value is relatively higher than those reported in a previous study that used 190 carrageenan and pectin (0.31–0.33) [34]. The cohesiveness values indicated internal bond strength, so the lower 191 the value, the smaller the internal bond strength, and the easier it is to chew [38]. 192 The adhesiveness values of the jelly candy (Table 3) were not significantly different in all AOSC 193 concentrations, including the control (p > 0.05). This indicates that the addition of AOSC did not change the 194 adhesiveness value. The adhesiveness values represented the degree of stickiness or ability to adhere to 195 surrounding items, like plates and packaging, for the candy. [39]. Compared to the results of a prior study that used 196 gelatin as a hydrocolloid, this was relatively higher [40]. 197 The addition of AOSC affected the gumminess of jelly candy. It declined with the increasing AOSC 198 concentration (p < 0.05) (Table 3). This value was positively related to the hardness value and is defined as the 199 energy required to reduce the size of food [28,34]. In this study, the gumminess values appeared to significantly 200 decline from 35.11 to 13.05, which was in line with the reduction in hardness values. These values were also lower

201 than those of other candies made with hydrocolloids of carrageenan and pectin [28]. This was due to the different

ratios of carrageenan and konjac used. Moreover, konjac was used as pure flour, whereas AO was used as raw flour.
 The fracture values of the jelly candy were affected by the addition of AOSC. It was lower when the AOSC
 was added (p<0.05) (Table 3). On the other hand, almost all the treatment samples had the same values in the range
 of 2.09-2.64 N. The lower fracture value was related to the ease of the candy being broken [41].

The springiness values were generally not significantly different in almost all samples, with the values ranging from 0.89 to 0.92, except for F3, which proved to be the lowest (p < 0.05) (Table 3). These values were often related to the elasticity, that is, the ability to return to the original shape after deformation. The springiness value in this study had the same tendency as in previous research, especially because it was inversely proportional to the

- 210 hardness value [28].
- 211

212 **Table 3**. Texture profiles of jelly candy with different concentrations of Amorphophallus oncophyllus

213	macerated with Strobilanthes crispus (AOSC)

FO	F1	F2	F3	F4
39.30±0.32 ^b	56.40±5.27 ^d	47.58±1.62 ^c	41.08±3.16 ^b	19.42±1.41ª
0.74±0.02 ^d	0.62±0.30 ^{ab}	0.66±0.03 ^{bc}	0.60±0.01ª	0.67±0.03 ^{bc}
0.86±0.32ª	0.47±0.28ª	0.80±0.20ª	0.93±0.45ª	0.78±0.24ª
28.90±0.98°	35.11±2.23 ^d	31.19±0.75°	24.51±2.44 ^b	13.05±0.55ª
14.11±0.01ª	2.64±0.19 ^{bd}	2.44±0.09 ^{cd}	2.37±0.12 ^c	2.09±0.15 ^b
0.92±0.01°	0.91±0.02 ^{bc}	0.91±0.01 ^{bc}	0.87±0.02ª	0.89±0.01 ^b
	39.30±0.32 ^b 0.74±0.02 ^d 0.86±0.32 ^a 28.90±0.98 ^c 14.11±0.01 ^a	39.30±0.32b 56.40±5.27d 0.74±0.02d 0.62±0.30ab 0.86±0.32a 0.47±0.28a 28.90±0.98c 35.11±2.23d 14.11±0.01a 2.64±0.19bd	39.30±0.32b 56.40±5.27d 47.58±1.62c 0.74±0.02d 0.62±0.30ab 0.66±0.03bc 0.86±0.32a 0.47±0.28a 0.80±0.20a 28.90±0.98c 35.11±2.23d 31.19±0.75c 14.11±0.01a 2.64±0.19bd 2.44±0.09cd	39.30±0.32b 56.40±5.27d 47.58±1.62c 41.08±3.16b 0.74±0.02d 0.62±0.30ab 0.66±0.03bc 0.60±0.01a 0.86±0.32a 0.47±0.28a 0.80±0.20a 0.93±0.45a 28.90±0.98c 35.11±2.23d 31.19±0.75c 24.51±2.44b 14.11±0.01a 2.64±0.19bd 2.44±0.09cd 2.37±0.12c

215 0 (control), 0.2, 0.5, 0.7, 0.9%, respectively. Means with distinctive letters within

216

214

the same row are significantly different (p<0.05).

217 4. CONCLUSIONS

This study found that the addition of AOSC significantly reduced the calorie values in jelly by up to 35%, from 147 Kcal/100 g to around 94.74-104.18 Kcal/100 g. The addition of AOSC did not affect the **overall acceptance** and had the same level of preference in almost each attribute compared to the control. It also increased the L* value (lightness) and the b* value (yellow-blue components), but decreased a* value (red-green component). The addition of AOSC did not affect the springiness value, but increased the hardness values of jelly candy and declined the cohesiveness, gumminess, and fracture values. This research is important for developing new food products, especially as a low-calorie food that is acceptable to consumers with the quality improvement in physical properties.

226 ACKNOWLEDGEMENT

227 The study was funded by The Directorate General of Higher Education, Research, and Technology (DRTPM), 228 Indonesian Ministry of Education, Culture, Research, and Technology through PTUPT Funding 2023, for which the 229 authors are appreciative. 230 231 CONFLICT OF INTEREST AND FUNDING DISCLOSURE 232 All authors have no conflict of interest in this article. The Indonesian Ministry of Education, Culture, 233 Research, and Technology, Directorate General of Higher Education, Research, and Technology (DRTPM) provided 234 funding for this study under PTUPT Funding 2023. 235 236 REFERENCES 237 [1] Rahayu WP, Septiani I. The Role of Food Science and Technology for Indonesian Indigenous Food Product 238 Development To Achieve Food Security. Indones Food Nutr Prog 2021;17:12. 239 https://doi.org/10.22146/ifnp.53294. 240 [2] UNICEF. UNICEF/WHO/World Bank Joint Child Malnutrition Estimates (Global and Regional). 2023. 241 [3] Association AD. Classification and Diagnosis of Diabetes Melitus. Diabetes Care 2015;38. 242 Soelistijo S, Suastika K, Lindarto D, Decroli E, Permana H, Sucipto K, et al. Pedoman Pengelolaan dan [4] 243 Pencegahan Diabetes Melitus Tipe 2 Dewasa di Indonesia 2021. Indonesia: PB Perkeni; 2021. 244 [5] Yanuriati A, Marseno DW, Rochmadi, Harmayani E. Characteristics of glucomannan isolated from fresh 245 tuber of Porang (Amorphophallus muelleri Blume). Carbohydr Polym 2017;156:56-63. 246 https://doi.org/10.1016/j.carbpol.2016.08.080. 247 [6] Maximize Market Research PVT. LTD. Glucomannan Market: Global Industry Analysis and Forecast (2023-248 2029) 2023. https://www.maximizemarketresearch.com/market-report/global-glucomannan-249 market/101113/. 250 [7] Guo L, Yokoyama W, Chen M, Zhong F. Konjac glucomannan molecular and rheological properties that 251 delay gastric emptying and improve the regulation of appetite. Food Hydrocoll 2021;120:106894. 252 https://doi.org/10.1016/j.foodhyd.2021.106894. 253 [8] Ariftiyana S, Nurfikasari L, Murniyati D, Prastowo A, Kurniasari Y, Hadi H, et al. Porang (Amorphophallus 254 oncophyllus) Flour Macerated with Strobilanthes crispus Reduced the Blood Glucose Levels of 255 Streptozotocin-Induced Diabetic Rats. Open Access Maced J Med Sci 2022;10:127–31. 256 https://doi.org/10.3889/oamjms.2022.9505. 257 [9] Nurinda E, Hadi H, Lestari AP. Porang fl our with keji beling maceration reduced total cholesterol levels in 258 diabetic rats male wistar rats 2018:0-5.

- 259 [10] Mao YH, Xu YX, Li YH, Cao J, Song FL, Zhao D, et al. Effects of konjac glucomannan with different
- 260 molecular weights on gut microflora with antibiotic perturbance in in vitro fecal fermentation. Carbohydr
- 261 Polym 2021;273:118546. https://doi.org/10.1016/j.carbpol.2021.118546.
- 262 [11] Devaraj RD, Reddy CK, Xu B. Health-promoting effects of konjac glucomannan and its practical

263 applications: A critical review. Int J Biol Macromol 2019;126:273–81.

- 264 https://doi.org/10.1016/j.ijbiomac.2018.12.203.
- 265 [12] Susanti N. Suplementasi tepung porang (Amorphophallus muelleri Blume) sebagai nutraceutical dalam
- 266 manajemen diabetes mellitus tipe 2. El-Hayah 2014;5:9–16.
- 267 https://doi.org/10.1017/CBO9781107415324.004.
- 268 [13] Aprilia V, Kusumawardani N, Fauzi R, Estinignsih D, Kusumawati D. Calcium oxalate levels , glucomannan
- 269 levels , and antioxidative activities of different sized Amorphophallus oncophyllus particles and the
- 270 maceration of Strobilanthes crispus Calcium oxalate levels , glucomannan levels , and antioxidative
- 271 activities of di. IOP Conf. Ser. Earth Env, 2023, p. 0–6. https://doi.org/10.1088/1755-
- 272 1315/1241/1/012088.
- 273 [14] Widjanarko SB, Suwasito TS. Pengaruh lama penggilingan dengan metode ball mill terhadap renemen dan
- kemampuan hidrasi tepung porang (Amorphophallus muelleri Blume). J Pangan Dan Agroindustri
 2014;2:79–85.
- 276 [15] Widjanarko SB, Widyastuti E, Rozaq FI. Pengaruh lama penggilingan tepung porang (Amorphophallus
- 277 muelleri Blume) dengan metode ball mill (cyclone separator) terhadap sifat fisik dan kimia tepung
- 278 porang. J Pangan Dan Agroindustri 2015;3:867–77.
- 279 [16] Witoyo JE, Widjanarko SB, Argo BD. The effect of feed rate and inlet air velocity to reduce calcium oxalate
 280 on porang chips using micro mill assisted Cyclone separator. AIP Conf Proc 2019;2120.
- 281 https://doi.org/10.1063/1.5115689.

80.

- 282 [17] Faridah A, Widjanarko SB. Optimization of multilevel ethanol leaching process of porang flour
- 283 (Amorphophallus muelleri) using response surface methodology. Int J Adv Sci Eng Inf Technol 2013;3:74–
- 284
- 285 [18] Ferdian MA, Perdana RG. Teknologi Pembuatan Tepung Porang Termodifikasi Dengan Variasi Metode
- 286 Penggilingan Dan Lama Fermentasi. J Agroindustri 2021;11:23–31.
- 287 https://doi.org/10.31186/j.agroindustri.11.1.23-31.
- 288 [19] A RQ, Hasanah U, Hadi H, Mustofa M, Nurinda E, Kurniasari Y, et al. Acute Toxicity Study of Porang (
- 289 Amorphophallus oncophyllus) Flour Macerated with Strobilanthes crispus in Wistar Rats 2021;9:976–81.
- 290 [20] Donowarti I, Widjanarko SB, Yunianta Y, Pudjiastuti P. Acute toxicity test of low calcium oxalate porang

292 https://doi.org/10.36103/ijas.v52i1.1253. 293 [21] Aprilia V, Nurinda E, Alpina L, Hadi H, Ariftiyana S, Kurniasari Y. Proses reduksi kalsium oksalat pada 294 tepung porang (Amorphophallus oncophyllus) dengan maserasi ekstrak daun keji beling (Strobilanthes 295 crispa). S00202006668, 2020. 296 [22] Aprilia V, Fauzi R, Kusumawardani N, Estiningsih D, Kusumawati D, Effendi A, et al. Komposisi Permen Jeli 297 Rendah Kalori dengan Penambahan Porang Maserasi Keji Beling. S00202211830, 2022. 298 [23] Amalia RR, Lestari E, Safitri NE. Pemanfaatan Jagung (Zea mays) Sebagai Bahan Tambahan Dalam 299 Pembuatan Permen Jelly. Teknol Pangan Media Inf Dan Komun Ilm Teknol Pertan 2021;12:123–30. 300 https://doi.org/https://doi.org/10.35891/tp.v12i1.2163. 301 [24] AOAC. Official of analysis of the association of official analytical chemistry. Airlington: AOAC Inc.; 2005. 302 [25] Novotny JA, Gebauer SK, Baer DJ. Discrepancy between the Atwater factor predicted and empirically 303 measured energy values of almonds in human diets. Am J Clin Nutr 2012;96:296–301. 304 https://doi.org/10.3945/ajcn.112.035782. 305 [26] Afzaal M, Saeed F, Ateeq H, Ahmed A, Ahmad A, Tufail T, et al. Encapsulation of Bifidobacterium bifidum 306 by internal gelation method to access the viability in cheddar cheese and under simulated 307 gastrointestinal conditions. Food Sci Nutr 2020;8:2739–47. https://doi.org/10.1002/fsn3.1562. 308 [27] Juray S, Axen K V., Trasino SE. Remission of type 2 diabetes with very low-calorie diets —a narrative 309 review. Nutrients 2021;13:1-18. https://doi.org/10.3390/nu13062086. 310 [28] Kusumaningrum A, Parnanto NHR, Atmaka W. Kajian Pengaruh Variasi Konsentrasi Karaginan-Konjak 311 Sebagai Gelling Agent Terhadapa Karakteristik Fisik, Kimia, dan Sensoris Permen Jelly Buah Labu Kuning 312 (Cucurbita maxima). J Teknosains Pangan 2016;5:1–11. 313 [29] Akesowan A. Impact of sucrose replacement on gel texture and sensory perception of konjac jellies. 314 Pakistan J Agric Sci 2021;58:763–9. https://doi.org/10.21162/PAKJAS/21.6819. 315 [30] Wardhani DH, Atmadja AA, Nugraha CR. Pencegahan Pencoklatan Enzimatik pada Porang Kuning 316 (Amorphophallus oncophyllus). J Reakt 2017;17:104-10. 317 [31] Kumoro AC, Amyranti M, Retnowati DS, Ratnawati R. Browning Prevention of Chips from Freshly 318 Harvested Porang (Amorphophallus oncophyllus) Tubers through Immersion in Ascorbic Acid Solutions at 319 Various Times. J Phys Conf Ser 2019;1295:1–6. https://doi.org/10.1088/1742-6596/1295/1/012023. 320 [32] Amyranti M. Browning Prevention of Flour from Freshly Harvested Porang (Amorphophallus oncophyllus)

(Amorphophallus mueleri Blume) flour. Iraqi J Agric Sci 2021;52:218-31.

- 321 Tubers through Immersion in Sodium Metabisulfite at Various Times. Unistek 2020;7:1–5.
- 322 https://doi.org/10.33592/unistek.v7i1.474.

- 324 Peel. Curr Res Nutr Food Sci 2021;9:953–60. https://doi.org/10.12944/CRNFSJ.9.3.22.
- 325 [34] Soedirga LC, Marchellin. Physicochemical Properties of Jelly Candy Made with Pectin from Red Dragon
- 326 Fruit Peel in Combination with Carrageenan. Caraka Tani J Sustain Agric 2022;37:1–14.
- 327 https://doi.org/10.20961/carakatani.v37i1.53798.
- 328 [35] Kok MS, Abdelhameed AS, Ang S, Morris GA, Harding SE, Ko MS. A novel global hydrodynamic analysis of
- 329 the molecular flexibility of the dietary fibre polysaccharide konjac glucomannan. Food Hydrocoll
- 330 2009;23:1910–7. https://doi.org/10.1016/j.foodhyd.2009.02.002.
- 331 [36] Aanisah N, Wardhana YW, Chaerunisaa AY, Budiman A. Review on Modification of Glucomannan as an
 332 Excipient in Solid Dosage Forms. Polymers (Basel) 2022;14:1–19.
- 333 https://doi.org/10.3390/polym14132550.
- 334 [37] Hu Y, Tian J, Zou J, Yuan X, Li J, Liang H, et al. Partial removal of acetyl groups in konjac glucomannan
- 335 significantly improved the rheological properties and texture of konjac glucomannan and κ-carrageenan
- 336 blends. Int J Biol Macromol 2019;123:1165–71. https://doi.org/10.1016/j.ijbiomac.2018.10.190.
- 337 [38] Hurler J, Škalko-Basnet N. Potentials of Chitosan-Based Delivery Systems in Wound Therapy: Bioadhesion

338 Study. J Funct Biomater 2012;3:37–48. https://doi.org/10.3390/jfb3010037.

339 [39] Shaliha, Abduh, Hintono A. Aktivitas antioksidan, tekstur, dan kecerahan ubi jalar ungu (Ipomoea batatas)

340 yang dikukus pada berbagai lama waktu pemanasan. J Apl Teknol Pangan 2017;6:141–60.

- 341 [40] Yusof N, Jaswir I, Jamal P, Jami MS. Texture Profile Analysis (TPA) of the jelly dessert prepared from halal
- 342 gelatin extracted using High Pressure Processing (HPP). Malaysian J Fundam Appl Sci 2019;15:604–8.
- 343 https://doi.org/10.11113/mjfas.v15n4.1583.
- 344 [41] John M. Principles of Food Chemistry Third Edition. Science (80-) 1999:500.

4. Proses Penerimaan (Acceptance)

C (5) fsct.modares.ac.ir/article_profile.php?mod=article&&a_code=A-10-80594-1&user_id=80594&&sic_lang=en&sid=7&pcp=auth&vatcls=accepted_published (2) / 2 2 YouTube (2) Maps (1) Beneficial Characteri (2) / 2	Tarbiat Modare Journals System					Logir 🔶 فارسی	n Q Search	<u> </u>
Image: Section of the editor in the first of reviewes_conclusion_thinf_editor: Origination units should be when we revised it. Comment written at 2034-04-20 06:60% by with the title of reviewes_conclusion_thinf_editor: Comment written at 2034-04-20 06:60% by with the title of reviewes_conclusion_thinf_editor: Comment written at 2034-04-20 06:60% by with the title of reviewes_conclusion_thinf_editor: Comment written at 2034-04-20 06:60% by with the title of reviewes_conclusion_thinf_editor: Comments Comments Starte: Comments: Starte: Starte: Starte: Comments: Starte: Starte: <tr< th=""><th></th><th></th><th></th><th>control sample should be evaluated with other treated</th><th></th><th>lysis, and</th><th></th><th></th></tr<>				control sample should be evaluated with other treated		lysis, and		
Par Editor Hiss beer almost 11 moth ince the article of code PSCT-73489 was reviewed tround 1) after revising. Ware water for the dotter in thief conclusion. Thank you Regards Versani Aprilia More comments Source C P Stand of C C C C C C C C C C C C C C C C C C				Table 2: All tissue evaluation units should be	We have revised it.			
Der Editor Hiss been almost 11 moths since the article of code FSCT-73489 was reviewed fromd 1) after revising. We are wating for the dotir in chief conclusion. Tank you Regards Verani Aprilia Madewer comments In source ID IN The dotir in chief conclusion. In source ID IN The dotir in chief conclusion. In source ID IN The dotir in chief conclusion. In source ID IN The dotir in chief conclusion. In source ID IN The dotir in chief conclusion. In source ID IN The dotir in chief conclusion. In source ID IN The dotir in chief conclusion. In source ID IN The dotir in chief conclusion. IN the dot in the dotir in chief conclusion. In source ID IN the dotir in chief conclusion. In source ID IN the dot in chief conclusion. IN the dot in the dotir in chief conclusion. In source ID IN the dotir in the dotir in chief conclusion. In source ID IN the dotir in the dotir in chief conclusion. In source ID IN the dotir in chief conclusion. In source ID IN the dotir in the dotir in chief conclusion. In source ID IN the dotir in		Comment written at 202	4/04/26 (06:09	 by with the title of reviewers cond 	clusion chief editor:			
Veriani Aprilia Add new comments © Source @ K @ K @ K @ K @ K @ K @ K @ K @ K @		It has been almost 1 mor We are waiting for the e Thank you			wed (round 1) after revising.			
Image: Contract of the second se								
Image: Contract Sector Se								
h winds hour ho		Add new comments						
Vourbe Maps Beneficial Characteri. • Yourbe Maps Beneficial Characteri. • • • • • • • • • • • • • • • • • • •	1 winds	🛛 Source 🔍 🗎					^ @ c	10:18 AM
angle Chrome isn't your default browser Set as default Tarbiat Modares University Journals System Set as default Color On Color Search Menu Paragraphs: 0, Words: 0, Characters: 0 Paragraphs: 0, Word	1 winds	🛛 Source 🔍 🗎					<u>^</u> ኞ (10:18 AM 6/21/2024
له السناني المعالية المعالي المعالية المعالية	n winds hour	O Source Q ≡	Q Search	۵	ui O O Q 🕹 🗮 📘	- 🔹 🔮 🖷		6/21/2024
Sourceals System Paragraphs: 0, Words: 0, Characters: 0 Submit Reset Seat Emails Reset Code Sender Subject Subject Send Date Email Body 958405 Journal of food science and technology (Iran) received your article - ID:73489 2024/01/19 973950 Email from articles review system - ID:73489 2024/02/26 195940 Your article status changed in Journal of food science and technology (Iran) - ID:73489 2024/04/27	n winds hour C S fsct.mo	Source Q E	Q Search	۵	ui O O Q 🕹 🗮 📘	- 🔹 🔮 🖷		6/21/2024
Sourcests System Paragraphs: 0, Words: 0, Characters: 0 Submit Reset Sent Emails Reset Code Sender Subject Submit Reset Code Sender Subject Submit Code Send Date Email Body 958405 Journal of food science and technology (Iran) received your article - ID:73489 2024/01/19 973950 Email from articles review system - ID:73489 2024/02/26 Reset 195940 Your article status changed in Journal of food science and technology (Iran) - ID:73489 2024/04/27	n winds hour C S fsct.mo VouTube V Ma	Source C Source C D	Q Search iile.php?mod= acteri	۵	ui O O Q 🕹 🗮 📘	- 🔹 🔮 🖷		± € 6/21/2024
Submit Reset Submit Reset Sent Emails Subject Code Sender Subject Station Journal of food science and technology (Iran) received your article - ID:73489 2024/01/19 973950 Email from articles review system - ID:73489 2024/02/26 195940 Your article status changed in Journal of food science and technology (Iran) - ID:73489 2024/04/27	n winds hour C S fsct.mo VouTube V Ma	Source C Source C D	Q Search iile.php?mod= acteri	۵	ui O O Q 🕹 🗮 📘	- 🔹 🔮 🖷		± € 6/21/2024
Submit Reset Sent Emails Code Send of Subject Send Date Email Body 958405 Journal of food science and technology (Iran) received your article - ID:73489 2024/01/19 Imail Body 973950 Email If foon articles review system - ID:73489 2024/02/26 Imail Body 995940 Your article status changed in Journal of food science and technology (Iran) - ID:73489 2024/04/27 Imail Body	a winds hour C S fsct.mo VouTube Ma rgle Chrome isn't your Tarbiat Moda	Source C Source C Source C Constraints Constr	Q Search iile.php?mod= acteri	۵	🂵 🌔 🧿 💽 🤲 🛅 🚺	=auth&vatcls=accepted_p	oublished 🍳 🕁	6/21/2024
Sent Emails Code Send Pare Send Date Email Body 958405 Journal of food science and technology (Iran) received your article - ID:73489 2024/01/19 Imail Body 973950 Email from articles review system - ID:73489 2024/02/26 Imail Body 995940 Your article status changed in Journal of food science and technology (Iran) - ID:73489 2024/04/27 Imail Body	a winds hour C S fsct.mo VouTube Ma rgle Chrome isn't your Tarbiat Moda	Source C Source C Source C Constraints Constr	Q Search iile.php?mod= acteri	۵	🂵 🌔 🧿 💽 🤲 🛅 🚺	=auth&vatcls=accepted_p	oublished 🍳 🕁	6/21/2024
CodeSenderSubjectSend DateEmail Body958405Journal of food science and technology (Iran) received your article - ID:734892024/01/1920973950Email from articles review system - ID:734892024/02/2620995940Your article status changed in Journal of food science and technology (Iran) - ID:734892024/04/27	a winds hour C S fsct.mo VouTube Ma rgle Chrome isn't your Tarbiat Moda	Source C Source C Source C Constraints Constr	Q Search iile.php?mod= acteri	۵	🂵 🌔 🧿 💽 🤲 🛅 🚺	ی کی ایسی ایسی ایسی ایسی ایسی ایسی ایسی	bublished @ ☆	20 6/21/2024 ひしま しつ All
958405 Journal of food science and technology (Iran) received your article - ID:73489 2024/01/19 973950 Email from articles review system - ID:73489 2024/02/26 995940 Your article status changed in Journal of food science and technology (Iran) - ID:73489 2024/04/27	a winds hour C S fsct.mo VouTube Ma rgle Chrome isn't your Tarbiat Moda	Source C Source C Source C Constraints Constr	Q Search iile.php?mod= acteri	araticle&&a_code=A-10-80594-	T 🗐 🧿 💽 🍪 🛅 🚺	ی کی ایسی ایسی ایسی ایسی ایسی ایسی ایسی	bublished @ ☆	20 6/21/2024 ひしま しつ All
973950 Email from articles review system - Dr.73489 2024/02/26 995940 Your article status changed in Journal of food science and technology (Iran) - ID:73489 2024/04/27	a winds hour C S fsct.mo VouTube Ma Sigle Chrome isn't your Tarbiat Moda Journals Syst	Source S	Q Search iile.php?mod= acteri	araticle&&a_code=A-10-80594-	T 🗐 🧿 💽 🍪 🛅 🚺	ی کی ایسی ایسی ایسی ایسی ایسی ایسی ایسی	bublished @ ☆	20 6/21/2024 ひしま しつ All
995940 Your article status changed in Journal of food science and technology (Iran) - ID:73489 2024/04/27	e winds hour C S fsct.mo VouTube Ma Septe Chrome isn't your Tarbiat Modia Journals Syst	Source C So	Q Search ile.php?mod= seteri	araticle&&a_code=A-10-80594-	T 🗐 🧿 💽 🍪 🛅 🚺	عد من	oublished Q 🖈 Q Search Vords: 0, Characters: (D 6/21/2024 D ± □ All
	Tarbiat Moda Journals Syst	Source R So	Q Search ile.php?mod= ecteri tt as default Subject	2	T Contraction Cont	ی کی	oublished Q 🖈 Q Search Vords: 0, Characters: (Email Bod	 D 6/21/2024 D ± □ All
Back to your private page	Tarbiat Moda Journals Syst Sent En Code 958405 973950	Sender	Q Search ile.php?mod= acteri at as default Subject Journal of Email from	sarticle&&a_code=A-10-80594- sarticle&&a_code=A-10-80594- flood science and technology (Ir m articles review system - ID:73	Image: Second system Image: Second system Iteration in the second system Image: Second system Ibmit Reset rana) received your article - ID:73489 489	عدید کی معلم کی معلم کی معلم کی معلم کی معلم کی معلم کی	oublished ℚ ☆ Q Search Vords: 0, Characters: 0 Email Bod @ @ @	 D 6/21/2024 D ± □ All
	Tarbiat Moda Journals Syst Sent En Code 958405 973950	Sender	Q Search ile.php?mod= acteri at as default Subject Journal of Email from	sarticle&&a_code=A-10-80594- sarticle&&a_code=A-10-80594- flood science and technology (Ir m articles review system - ID:73	Image: Second system Image: Second system Iteration in the second system Image: Second system Ibmit Reset rana) received your article - ID:73489 489	عدید کی معلم کی معلم کی معلم کی معلم کی معلم کی معلم کی	oublished ℚ ☆ Q Search Vords: 0, Characters: 0 Email Bod @ @ @	 D 6/21/2024 D ± □ All
	Tarbiat Moda Journals Syst Sent En Code 958405 973950	Sender	Q Search ile.php?mod= acteri at as default Subject Journal of Email from	article&&a_code=A-10-80594- article&&a_code=A-10-80594- flood science and technology (Ir marticles review system - ID:73 le status changed in Journal of fo	Image: Second State Sta	عدید کی معلم کی معلم کی معلم کی معلم کی معلم کی معلم کی	oublished ℚ ☆ Q Search Vords: 0, Characters: 0 Email Bod @ @ @	 D 6/21/2024 D I ± I → AI



verianiaprilia verianiaprilia <verianiaprilia@almaata.ac.id>

Your article status changed in Journal of food science and technology (Iran) - ID:73489

2 pesan

Modares Journal of Food Science and Technology <fsct@modares.ac.ir> Balas Ke: Modares Journal of Food Science and Technology <journals@modares.ac.ir> Kepada: "verianiaprilia@almaata.ac.id" <verianiaprilia@almaata.ac.id> 27 April 2024 pukul 12.30



1403/2/8 •9۵۵۵۷

> گرام*ی* سلام

بدین وسیله به اطلاع می ساند که مقاله شما با کد FSCT-73489 و عنوانSensory and Physical بدین وسیله به اطلاع می ساند که مقاله شما با کد FSCT-73489 (Amorphophallus oncophyllus) Macerated with Properties of Jelly Candy Added with Porang (Amorphophallus oncophyllus) Macerated with other generation of the second product and the second product and the second product and the second product is the second product and the second product product product product and the second product produ

^{با سپاس} دفتر نشریه مجله علوم و صنایع غذایی ایران

اطلاعات لازم برای ورود به پایگاه:

نام کاربری: verianiaprilia رمز عبور: [ورود مستقیم]

با احترام مدیر پایگاه

2024/04/27 095557

Dear Submitter: Veriani Aprilia

Your article entitled as "Sensory and Physical Properties of Jelly Candy Added with Porang (Amorphophallus oncophyllus) Macerated with Strobilanthes crispus as A Low-Calorie Food Product" was accepted to be published and its status has been changed to **Accepted Scientifically by Editor-in-Chief**. Your article will be published in the forthcoming issues of Journal of food science and technology (Iran).

Sincerely Yours The Journal of food science and technology (Iran) Office

Your login information:

8/31/24, 6:07 AM

Email Universitas Alma Ata - Your article status changed in Journal of food science and technology (Iran) - ID:73489 Username: verianiaprilia

Password: [Direct Login]

Sincerely, Site Manager

Use UTF-8 encoding | Unsubscribe |

journals.modares.ac.ir

Modares Journal of Food Science and Technology <fsct@modares.ac.ir> Balas Ke: Modares Journal of Food Science and Technology <journals@modares.ac.ir> Kepada: "verianiaprilia@almaata.ac.id" <verianiaprilia@almaata.ac.id> 27 April 2024 pukul 12.30

TARBIAT MODARES UNIVERSITY JOURNALS SYSTEM

نویسنده گرامی: ، سلام

لطفا در ادامه رونوشت نامه ای که بر ای ارسال کننده مقاله فرستاده شده است را بررسی نمایید:

1403/2/8 • 9000V

گرام*ی* سلام

> ^{با سپاس} دفتر نشریه مجله علوم و صنایع غذایی ایران

> > اطلاعات لازم برای ورود به پایگاه:

نام کاربری: verianiaprilia

رمز عبور: Removed from this email

با احترام مدیر پایگاہ

2024/04/27 095557

Dear Submitter: Veriani Aprilia

Your article entitled as "Sensory and Physical Properties of Jelly Candy Added with Porang (Amorphophallus oncophyllus) Macerated with Strobilanthes crispus as A Low-Calorie Food Product" was accepted to be

Email Universitas Alma Ata - Your article status changed in Journal of food science and technology (Iran) - ID:73489

published and its status has been changed to **Accepted Scientifically by Editor-in-Chief**. Your article will be published in the forthcoming issues of Journal of food science and technology (Iran).

Sincerely Yours The Journal of food science and technology (Iran) Office

Your login information:

Username: verianiaprilia

Password: Removed from this email

,Sincerely Site Manager

توقف دريافت ايميل | Unsubscribe | توقف دريافت الم

journals.modares.ac.ir